

External Cage Displacer Operated Magnetic Level Switch

Section: JS100 Bulletin: JS100.04 Date: 4/2017 Supercedes: 12/2014

Jerguson's Tri-Magnet Level Switches deliver failure-free performance.





The innovative use of repelling magnetic fields eliminates mechanical elements that are prone to failure in high temperatures, extreme vibration, or simply fatigue over time.

FEATURES

- Tri-Magnet Switching for Unparalleled Reliability
- Vibration Resistant
- Sealed or Flanged Cage
- 316 Stainless Steel Trim
- ASME B31.1 & B31.3 Design

"The new switches are very rugged and dependable, and most importantly, they are mercury-free and safe for the environment. Dealing with spilled mercury is an extremely difficult task, but it is one we don't have to worry about with these new switches. The Jerguson Tri-Magnet Level Switches have been in operation in our facility since May 2007."

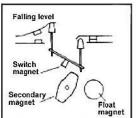
> -Maintenance Superintendent, Major Utility Power Generation Plant

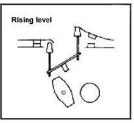
The Tri-Magnet Level Switch was endurance tested to over 850,000 cycles without failure.

JERGUSON[®] LEVEL SWITCHES THE SWITCH MECHANISM

Principle of Operation

The switch mechanism is based on a unique three-dimensional magnet design where the snap action is accomplished by the utilization of magnetic repulsion and attraction. The primary magnet mounted on the float rod causes the secondary magnet to rotate as it passes up and down. The tertiary switch magnet is repelled by the secondary and snaps to the opposite side. This causes the cradle to pivot, moving the push rods, which operate the switch contacts. The result is positive snap action interlock switching...**no springs...no spring problems!**





Primary Magnet

Schematic showing three-magnet system

	Choice of Switch Mechanisms	4 Contact Type D4, X4, P4, H4, E4
Туре	Application	2 x S.P.S.T
X4, X8	Conoral purpose 10 amp machanisms for general purpose duties up to 1900E	AA Make on Rise
D4, D8		BB Make on Fall
	Hermetically sealed - 5 amp mechanisms suitable for temperatures up to 480°F,	Link for SPDT/SPCO
H4, H8	contaminated atmosphere environments and intrinsically safe circuits. All moving parts	8 Contact Type D8, X8, P8, H8, E8
	and contacts enclosed in an inert gas filled stainless steel enclosure.	D.P.D.T.
P4, P8	Low current - 0.25 amp gold-plated contact switch mechanism for use in intrinsically	4 x S.P.S.T. 🏻 🎍 🖕 🞍
г4, го	safe or low power circuits up to 750°F	AA Make on Rise
E4, E8	Encapsulated - 5 amp switch mechanism is sealed / encapsulated inside alluminum	BB Make on Fall
	housing, suitable for temperatures to 850°F	Link for DPDT/DPCO

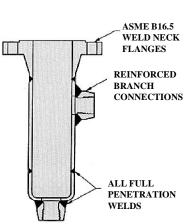
Note: Max. temperature of displacer operated level switch = 400°F

THE DISPLACER CHAMBER Applications

The flanged chamber construction of this X series range of vertical controls makes them a very serviceable level control solution for petrochemical, power generation and OEM applications.

The unique three-magnet system provides reliable switching for applications such as level alarm, safety shutdown and pump control in product storage tanks, gas scrubbers, process vessels, and high pressure steam generators.

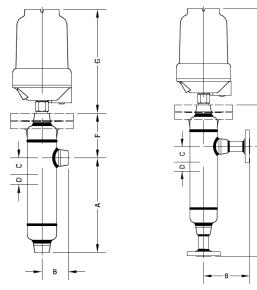
Single models are available. Chambers are designed to ASME B31.1, Power Piping Code, and ASME B31.3, Chemical Plant and Petroleum Refinery Piping Code.

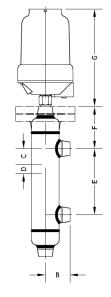


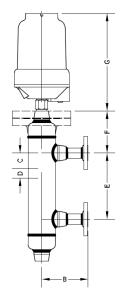
Options:

- Stainless Steel Chamber
- Low temperature chamber below -20⁰F
- High temperature chrome-moly chamber
- Certified to B31.3 or B31.1
- Non-destructive testing: radiographic, ultrasonic, magnetic particle, dye penetrant
- Epoxy paint finish (FP-18)
- Extended NEMA 4 switch enclosure housing up to 3 SPDT switch mechanisms or 3 DPDT switch mechanisms
- Vent connection
- Specific gravity down to .40
- NACE specification MR-0175

DIMENSIONAL AND OPERATING LEVEL DATA







NOTE: All flange nipples are 1" NPS as standard

	Α		В		C1	D	Е	I	-
	NPT or	Flanged	NPT	Flanged	Hi	4	C-C	Chamber	Chamber
	S/W	Tiangeu	or S/W	i langeu	Alarm	•		Туре В	Туре Х
JBC1D & JXC1D	8 1/2"	16"	3 1/4"	6"	2"	0.56"	14"	5 1/2"	5 3/4"
JBC2D & JXC2D	14"	16"	3 1/4"	6"	2 7/8"	0.56"	14"	10 1/2"	9 1/4"
JBC3D & JXC3D	14"	16"	3 1/4"	6"	2 7/8"	0.56"	14"	10 1/2"	9 3/4"
JBC4D & JXC4D	14"	16"	3 1/4"	6"	2 7/8"	0.56"	14"	10 1/2"	10 1/2"
JBC5D & JXC5D	14"	16"	3 1/4"	6"	2 7/8"	0.56"	14"	10 1/2"	11 1/2"
JBC6D & JXC6D	14"	16"	4"	7"	2 1/4"	0.56"	14"	11 1/2"	11 1/2"
Notes: 1) Flanged dimensions apply for R.F. process connections up to 2" - 600#.									

2) Switch actuation levels are at minimum S.G.

3) C1 = Single Switch : Process C/L to rising trip point of switch.

4) D = Switch Deadband, Distance Between Rising Trip & Falling Reset.

All dimensions in inches. Dimensions are for reference only, and must be certified upon order. All dimensions based 1" reinforced fittings.

ENCLOSURE DIMENSIONAL DATA

Туре	Duty	Height G	Conduit Thread	Switch Adjustment	Weatherproof Rating
SA7	Explosion-proof	13 1/4"	1" NPT	3 3/8"	NEMA 4 & 7
SA4	Weather-proof	12"	1" NPT	3 3/8"	NEMA 4

MATERIALS OF CONSTRUCTION

Technical Specifications	Designed in accordance with the requirements of B31.1 & B31.3. Pressure tested to 1.5 x maximum w orking pressures.			
Materials of Construction	Carbon Steel Chamber	Stainless Steel Chamber		
Chamber Pipe	ASTM A106 GrB	ASTM A312 316		
Top/Bottom Caps	ASTM A234	ASTM A403 WP-316		
Flanges/Fittings	ASTM A105	ASTM A182F316		
Studs	ASTM A193-B7	ASTM Z193-B7		
Nuts	ASTM A194-2H	ASTM A194-2H		
Displacer	316 SST	316 SST		
Spring/Trim	Iconel 600/316 SST	Iconel 600/316 SST		

OUR WARRANTY

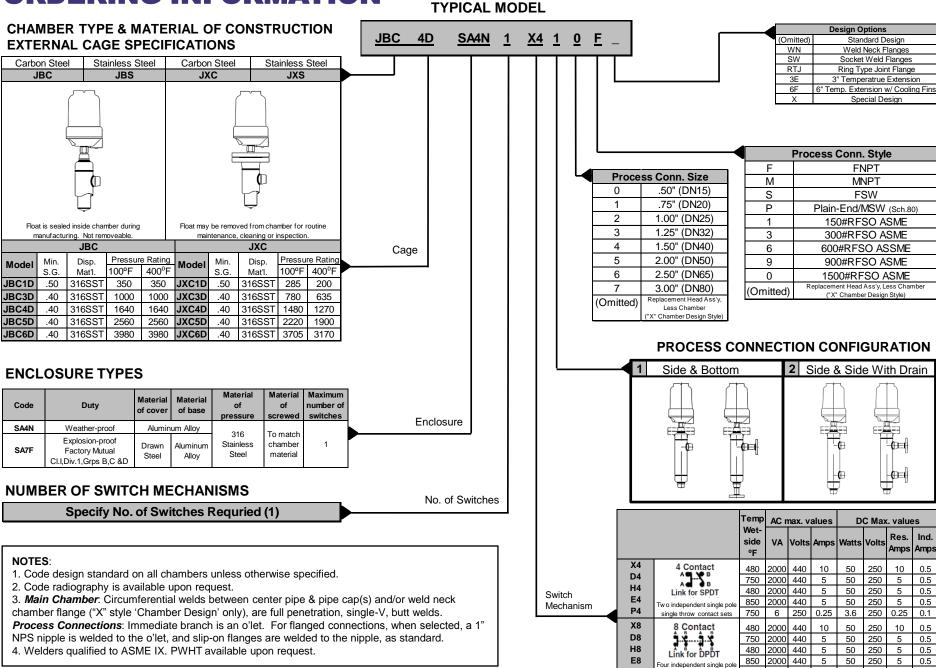


All mechanical level devices are warranted free of defects in materials and workmanship for five years from the date of original factory shipment.

If returned within the stated warranty period, and upon factory inspection the cause of the claim is determined to be covered under the warranty, at option, the device will be repaired or replaced without cost to the purchaser (or owner), other than transportation.

Jerguson[®] shall not be liable for mis-application, labor claims, direct or consequential damage or expense arising from the installation or use of the equipment. There are no other warranties expressed or implied.

ORDERING INFORMATION



750

single throw contact sets

P8

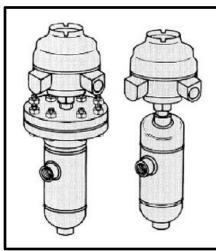
250 0.25

6

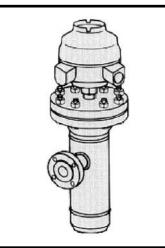
0.25 0.1

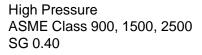
3.6 250

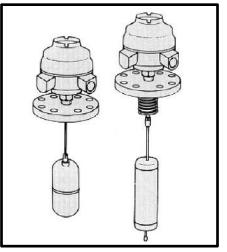
JERGUSON "FIT & FORGET" PRODUCTS PROVIDE THE SOLUTION TO YOUR LIQUID LEVEL CONTROL PROBLEMS



Medium Pressures ASME Class 150, 300, 600 SG 0.40







Direct Mounting ASME Class 150, 300, 600 SG 0.40

You can rely on us

The Jerguson range of liquid level controls is designed for operation in a wide variety of applications.

Typical Applications

Separators Compressors Knock Out Pots Condensors De-actuators Storage Tanks Service Tanks Header Tanks Effluent Sumps & Tanks Heat Exchanger Lube Oil Tanks Water Sumps Scrubbers Fractioning Columns Process Vessels Condensate Tanks Drainpots Accumulators Flush Vessels Fuel Tanks Feedwater Heaters Surge Drums Jerguson level switches are used for the control of liquids by companies all over the world.

Shell Exxon Amoco Fluor Hyundai Hitachi British Petroleum Mobil Texaco Ingersoll Rand Compare Honeywell Bechtel Bellili Ontario Hydro Nissaci-Sangyo Foster Wheeler Siemens Mannesmann-Demag Catalytic Techni Technipetrol Nuovo Pignone Dresser





Instrumentation & Control

JERGUSON®



Level Gages Magnetic Level Gages Switches & Valves

JACOBY · TARBOX[®] Reliance[®]



Sight Flow Indicators Sight Windows Eductors



Boiler Level Gages Remote Level Indicators Boiler Safety Instruments

Filtration & Purification





Gas Coalescing & Filtration Steam Separators & Traps Liquid Particle Filtration



Transformer Oil Purification SF6 Equipment Air Dryers





Vacuum Dehydrators Varnish Removal Systems Hi & Low Flow Filter Skids



www.clark-reliance.com / www.clark-reliance.com/parts